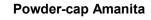
Amanita farinosa Schweinitz
















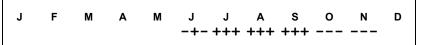
OVERALL: MPENA, 6/13/2012, J. Solem

OVERALL: MPENA, 6/13/2012, J. Solem

TOP: MPENA, 6/13/2012, G
McClure.

BULB: MPENA, 6/13/2012, G.
McClure.

STALK and GILLS: Franciscan
Friars, 7/16/2014, J. Solem



**ID**: Cap whitish-gray, convex/flat, striate margin; covered w/ powdery gray veil remnants; no ring, small bulb.

Habitat: Solitary, loosely grouped. On ground in mixed forests.

**Cap**: 1 - 3.1" [2.5 - 8 cm]

Whitish-gray w/ dense layer of grayish powdery outer veil. Broadly convex/flat. Grooved margin may be upturned. Flesh white, thin.

Gills: White. Free. Close. Broad.

Spores: White. Round/ellipsoid, smooth, hyaline.

**Stalk**: 1 – 3" [2.5 – 7.5 cm] x 1/8 – 3/8" [3 – 10 mm]

Dirty white. Smotth/white powder. Tapers up. No ring. Small rounded bulb; may have/ brown-gray band of volval remains.

Frequency: Very common.

**Locations**: BIGBR, BRNBR, DANPV, FRANF, GONRA, HAMVL, HIRIP, MANWD, MCHPV. MPENA, MURHL, OTHER, PIGTL, ROBNC, SAVPK, UMDCF, WINTR, WFRDP, WSTRP.

**Notes**: Do not taste! Mycobank 355585. Western Regional Park and Franciscan Friars specimens identified by examination of spores by R. Solem.

Section: Amanita.

**References**: Bar 241. BBF 60key. BBH 48. Bni 26. K&M 92. Lin 533, 119, 120. M&M 41. Phi 19. Roo 238. Stu 6. W&L 307.



SPORES (7.3 – 8.4 X 6.5 – 7.5 µm): Western Regional Park, 9/28/2014, R. Solem. Specimen not photographed.